

TEACHING EVALUATION

BACHELOROF SCIENCE IN

INTERNATIONAL POLITICS AND GOVERNMENT

2022-23 a.y.



Teaching evaluation 2022-2023 a.y.- Attending Students

Undergraduate School Degree programme: BIG

N° of questionnaires processed: 1714

1. EVALUATION OF ATTENDING STUDENTS*

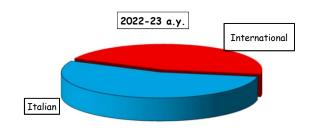
STUDENT INFORMATION

Year of study

	Questionnair	es processed	,	onnaires d/students
	a.v.	%	2022-23	2021-22
1°	773	45,1	72,9	50,7
2°	752	43,9	72,2	35,4
3°	189	11,0	35,3	29,1
TOTAL	1.714	100,0	65,0	39,8

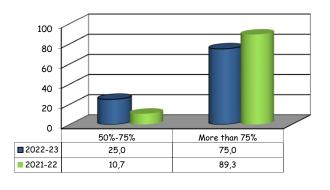
Secondary School Background

•	•		
		%	%
	a.v.	2022-23	2021-22
Italian	933	54,4	59,1
International	781	45,6	40,9
TOTAL	1.714	100,0	100,0
N.R.	0		



Percentage of lessons attended (as declared by the student)

	• • •	%	%
	a.v.	2022-23	2021-22
50%-75%	428	25,0	10,7
More than 75%	1.286	75,0	89,3
TOTAL	1.714	100,0	100,0



^{(*):} This section summirizes the statistical results of evaluations given by students who declared (in the classroom or remote survey) an attendance of more than 50% of the course lessons.

Teaching evaluation 2022-2023 a.y.- Attending Students Undergraduate School

Degree programme: BIG

N° of questionnaires processed: 1714

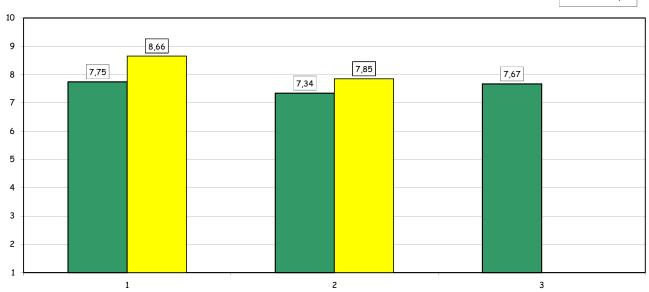
2. OVERALL SCHOOL EVALUATIONS

SECTION A - SUMMARY ASSESSMENT

			ongly gree	Disagree		Agree		Strongly agree					
	Answers		-2	3-	4-5	6-7	7-8		10	Тс	otal	N.A.	Median
Item		a.v.	%	a.v.	%	a.v.	%	a.v.	%	a.v.	%		Values
1	I am interested in the course topics.	35	2,1	154	9,0	852	50,0	664	38,9	1705	100,0	9	7,0
2	Overall, I am satisfied with the way the course has been carried out.	63	3,7	220	13,0	849	50,3	555	32,9	1687	100,0	27	7,0
3	The teaching activity is satisfactory.°	77	3,3	247	10,6	1050	45,2	949	40,9	2323	100,0	8	8,0

Time-series comparison of average values





^{(°):} The item is repeated as many times as the number of instructors evaluated within each course. For this reason the total amount of answers may vary significantly from that recorded for the rest of the items.

Teaching evaluation 2022-2023 a.y.- Attending Students Undergraduate School

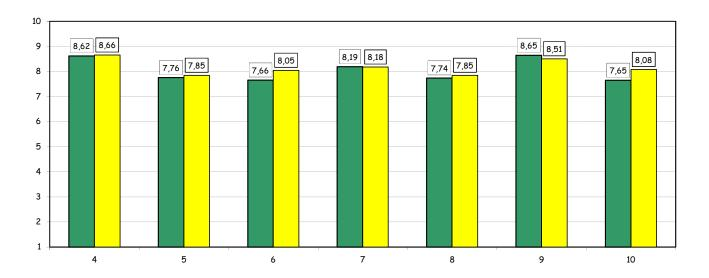
 $\label{eq:Degree programme: BIG} $$N^{\circ}$ of questionnaires processed: 1714$

SECTION B - COURSE ORGANISATION

		Strongly disagree							Strongly agree 9-10				
	Answers	1	1-2		3-4-5 6-						Total		Median
Ιt	em	a.v.	%	a.v.	%	a.v.	%	a.v.	%	a.v.	%		Values
4	The schedule of lectures, practice and any other teaching activities has been respected.	10	0,6	62	3,7	596	35,4	1017	60,4	1685	100,0	29	8,0
5	The prior academic knowledge was adequate for understanding the topics covered in the course and included in the examination program.	56	3,3	184	10,9	698	41,5	744	44,2	1682	100,0	32	7,0
6	The course material is adequate (useful/complete) for the study of the course subject.	47	2,8	195	11,6	773	46,0	664	39,5	1679	100,0	35	7,0
7	The exam rules and procedures have been explained clearly.	36	2,2	105	6,3	668	39,9	865	51,7	1674	100,0	40	8,0
8	The workload required for this course is appropriate compared to the number of credits allocated to it.	51	3,0	171	10,2	767	45,7	691	41,1	1680	100,0	34	7,0
9	The course has been carried out in accordance with the syllabus published on the website.	4	0,2	59	3,6	578	34,9	1017	61,3	1658	100,0	56	8,0
10	The supplementary activities (practice, workshops, group work, etc.), if present, have been helpful in learning the course topics.	48	3,1	174	11,2	728	46,8	604	38,9	1554	100,0	160	7,0

Time-series comparison of average values

■ 2022-23 a.y.
■ 2021-22 a.y.



Teaching evaluation 2022-2023 a.y.- Attending Students Undergraduate School

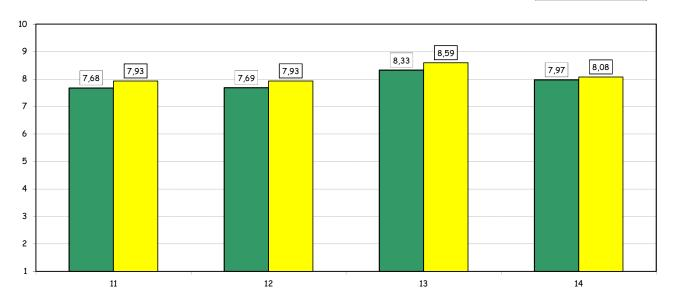
 $\label{eq:Degree programme: BIG} $$N^{\circ}$ of questionnaires processed: 2331$

SECTION C - TEACHING ACTIVITIES°

	Answers	disa	ongly gree -2		Disagree 3-4-5		Agree 6-7-8		Strongly agree 9-10		otal	N.A.	
Item		a.v.	%	a.v.	%	a.v.	%	a.v.	%	a.v.	%	N.A.	Median Values
11	The instructor stimulates interest in the course subject.	86	3,7	279	12,1	915	39,8	1020	44,3	2300	100,0	31	8,0
12	The instructor explains the topics in a clear manner.	80	3,5	250	10,9	965	42,1	996	43,5	2291	100,0	40	8,0
13	The instructor is available for clarifications and explanations (even remotely)	53	2,3	131	5,8	793	34,9	1295	57,0	2272	100,0	59	9,0
14	The instructor encouraged interaction during the lessons.	72	3,1	203	8,9	895	39,1	1121	48,9	2291	100,0	40	8,0

Time-series comparison of average values



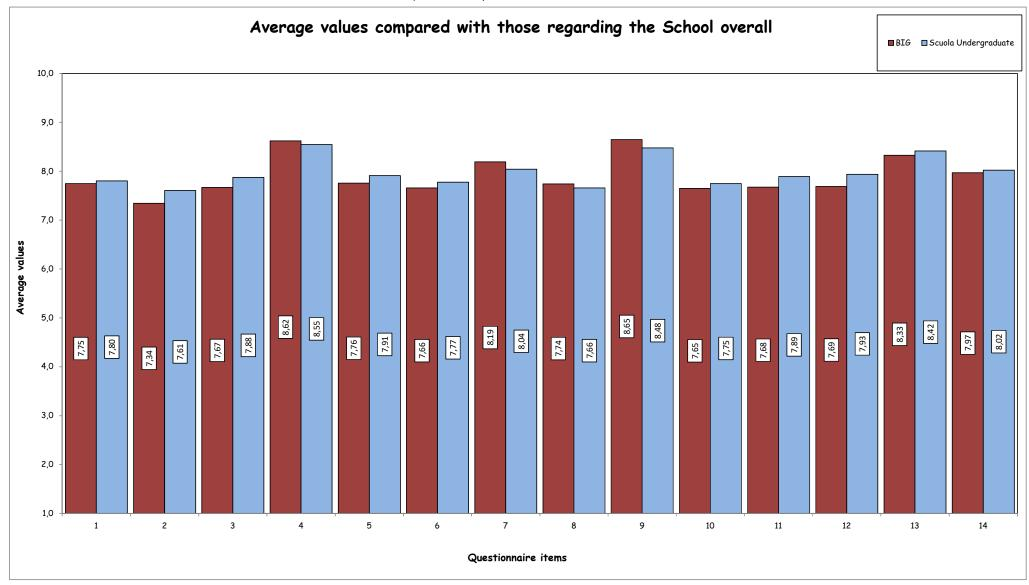


^{(°):} The item is repeated as many times as the number of instructors evaluated within each course. For this reason the total amount of answers may vary significantly from that recorded for the rest of the items.

Teaching evaluation 2022-2023 a.y.- Attending Students

Undergraduate School

Degree programme: BIG N° of questionnaires processed: 1714



Teaching evaluation a.y. 2022-2023 - Non Attending Students Undergraduate School

 $\label{eq:Degree programme: BIG} $$N^{\circ}$ of questionnaires processed: 549$

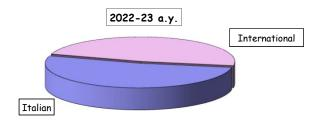
2. EVALUATION OF NOT ATTENDING STUDENTS* STUDENT INFORMATION

Year of study

	•	onnaires essed	processed	onnaires 1/students olled
	a.v.	%	2022-23	2021-22
1°	145	26,4	13,7	3,6
2°	252	45,9	24,2	5,4
3°	152	27,7	28,4	9,0
TOTAL	549	72,3	20,8	5,6

Secondary School Background

		%	%
	a.v.	2022-23	2021-22
Italian	285	52,1	51,8
International	262	47,9	48,2
TOTAL	547	100,0	100,0
NR	2		



^{(*):} This section summirizes the statistical results of evaluations given by students who declared (in the classroom or remote survey) an attendance of less than 50% of the course lessons.

Teaching evaluation a.y. 2022-2023 - Non Attending Students Undergraduate School

Degree programme: BIG N° of questionnaires processed: 549

				E۷	ALUA7	rion:	S						
			ongly igree	Disc	igree	Ag	ree	Strong	ly agree				
	Answers	1	-2	3-	4-5	6-	7-8	9-	-10	Total		N.A.	Median
item .		a.v.	%	a.v.	%	a.v.	%	a.v.	%	a.v.	%		Values
Your prior academ sufficient for und topics covered in included in the ex	derstanding the	31	7,2	96	22,2	190	44,0	115	26,6	432	100,0	117	7,0
The workload requirements to the number of credit.	iate compared to	24	5,6	91	21,3	207	48,4	106	24,8	428	100,0	121	7,0
The course mater recommended rea adequate (useful/study of the course	iding list are complete) for the	22	5,2	82	19,4	208	49,3	110	26,1	422	100,0	127	7,0
The exam rules ar	nd procedures have early.	24	5,7	63	15,1	193	46,2	138	33,0	418	100,0	131	8,0
The instructor is clarifications and remotely)		12	2,8	69	16,2	177	41,5	168	39,4	426	100,0	123	8,0
		Time	e-serie:	s compa	rison of	avera	ge valu	25					2023 a.y. 2022 a.y.
9									8,0	4			8,37
0 6 74	7,75	6,76	7,56		6,91	7,51		7,	22			7,51	
7 6		-,,-											
5			200.00.00										
4			200.00										
3													

