

TEACHING EVALUATION

BACHELOROF SCIENCE IN INTERNATIONAL ECONOMICS AND FINANCE 2022-23 a.y.



Teaching evaluation 2022-2023 a.y.- Attending Students

Undergraduate School

Degree programme: BIEF N° of questionnaires processed: 2594

1. EVALUATION OF ATTENDING STUDENTS*

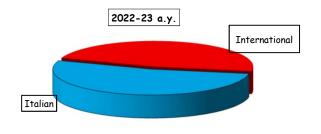
STUDENT INFORMATION

Year of study

	Questionnair	es processed	•	onnaires d/students
	a.v.	%	2022-23	2021-22
1°	1.078	41,6	60,2	31,9
2°	1.213	46,8	62,9	33,8
3°	303	11,7	34,5	21,1
TOTAL	2.594	100,0	56,4	28,2

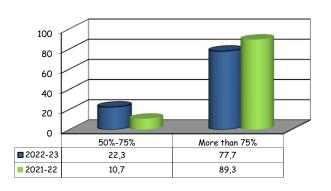
Secondary School Background

		%	%
	a.v.	2022-23	2021-22
Italian	1.368	52,7	55,0
International	1.226	47,3	45,0
TOTAL	2.594	100,0	100,0
N.R.	0		



Percentage of lessons attended (as declared by the student)

		%	%
	a.v.	2022-23	2021-22
50%-75%	578	22,3	10,7
More than 75%	2.016	77,7	89,3
TOTAL	2.594	100,0	100,0



^{(*):} This section summirizes the statistical results of evaluations given by students who declared (in the classroom or remote survey) an attendance of more than 50% of the course lessons.

Teaching evaluation 2022-2023 a.y.- Attending Students Undergraduate School

Degree programme: BIEF

 N° of questionnaires processed: 2594

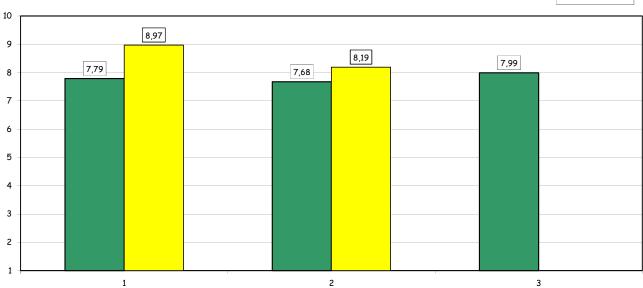
2. OVERALL SCHOOL EVALUATIONS

SECTION A - SUMMARY ASSESSMENT

			Strongly disagree		J.		gree	Agree		Strongly agree					
	Answers	_	-2	3-4	4-5	6-	7-8	_	10	Тс	otal	N.A.	Median		
Item		a.v.	%	a.v.	%	a.v.	%	a.v.	%	a.v.	%		Values		
1	I am interested in the course topics.	66	2,6	212	8,2	1236	47,9	1068	41,4	2582	100,0	12	7,0		
2	Overall, I am satisfied with the way the course has been carried out.	69	2,7	248	9,7	1248	48,8	993	38,8	2558	100,0	36	7,0		
3	The teaching activity is satisfactory.°	84	2,4	280	7,9	1472	41,6	1706	48,2	3542	100,0	14	8,0		

Time-series comparison of average values





^{(°):} The item is repeated as many times as the number of instructors evaluated within each course. For this reason the total amount of answers may vary significantly from that recorded for the rest of the items.

Teaching evaluation 2022-2023 a.y.- Attending Students Undergraduate School

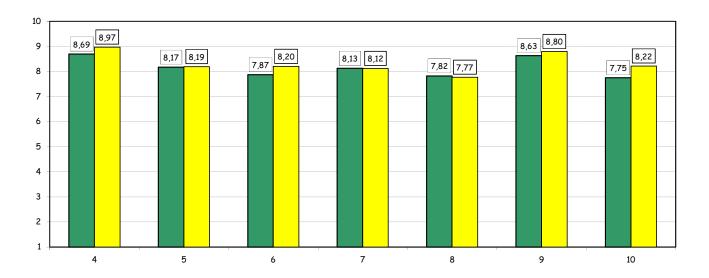
 $\label{eq:Degree programme: BIEF} $$N^{\circ}$ of questionnaires processed: 2594$

SECTION B - COURSE ORGANISATION

_	Answers	disa	Strongly disagree 1-2		sagree		Agree 6-7-8		Strongly agree 9-10		Total		N.A.	
T+	em	a.v.	- <u>-</u> 2			Median Values								
11		a.v.	/0	a.v.	/6	a.v.	/6	a.v.	/0	a.v.	/0		Vulues	
4	The schedule of lectures, practice and any other teaching activities has been respected.	21	0,8	71	2,8	852	33,3	1614	63,1	2558	100,0	36	8,0	
5	The prior academic knowledge was adequate for understanding the topics covered in the course and included in the examination program.	47	1,8	190	7,5	990	38,9	1318	51,8	2545	100,0	49	8,0	
6	The course material is adequate (useful/complete) for the study of the course subject.	69	2,7	220	8,6	1141	44,7	1120	43,9	2550	100,0	44	8,0	
7	The exam rules and procedures have been explained clearly.	50	2,0	189	7,4	1043	41,0	1261	49,6	2543	100,0	51	8,0	
8	The workload required for this course is appropriate compared to the number of credits allocated to it.	84	3,3	219	8,6	1157	45,5	1083	42,6	2543	100,0	51	8,0	
9	The course has been carried out in accordance with the syllabus published on the website.	31	1,2	80	3,2	821	32,5	1592	63,1	2524	100,0	70	8,0	
10	The supplementary activities (practice, workshops, group work, etc.), if present, have been helpful in learning the course topics.	77	3,2	241	10,0	1115	46,0	989	40,8	2422	100,0	172	7,0	

Time-series comparison of average values

■ 2022-23 a.y. ■ 2021-22 a.y.



Teaching evaluation 2022-2023 a.y.- Attending Students Undergraduate School

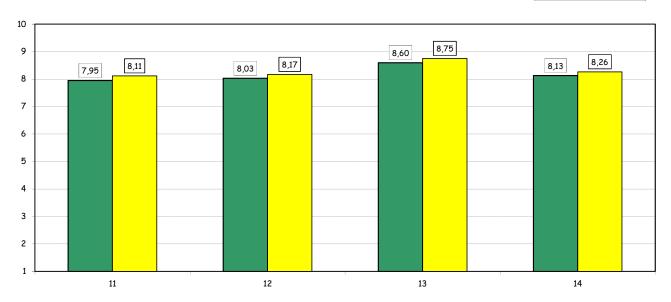
 $\label{eq:decomposition} \mbox{Degree programme: BIEF} \\ \mbox{N}^{\circ} \mbox{ of questionnaires processed: } 3556 \\$

SECTION C - TEACHING ACTIVITIES°

			Strongly disagree		-		Disagree Agree Strongly agree		Agree		-				
	Answers	1	-2	3-4	4-5	6-	7-8	9-	10	То	tal	N.A.	Median		
Item		a.v.	%	a.v.	%	a.v.	%	a.v.	%	a.v.	%		Values		
11	The instructor stimulates interest in the course subject.	104	3,0	304	8,6	1448	41,2	1662	47,2	3518	100,0	38	8,0		
12	The instructor explains the topics in a clear manner.	95	2,7	263	7,5	1423	40,5	1731	49,3	3512	100,0	44	8,0		
13	The instructor is available for clarifications and explanations (even remotely)	36	1,0	126	3,6	1213	34,7	2116	60,6	3491	100,0	65	9,0		
14	The instructor encouraged interaction during the lessons.	86	2,5	272	7,8	1347	38,5	1798	51,3	3503	100,0	53	9,0		

Time-series comparison of average values



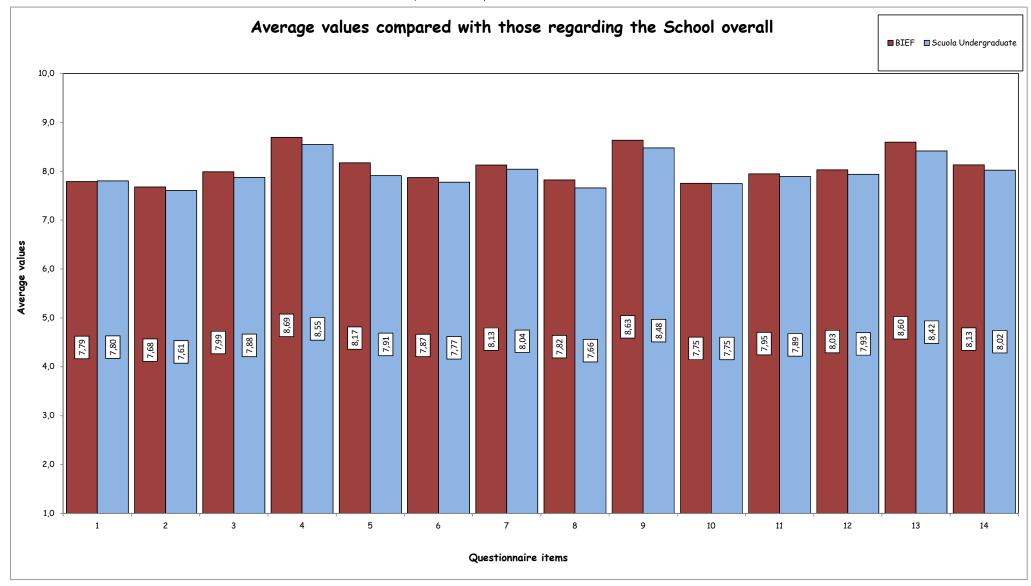


^{(°):} The item is repeated as many times as the number of instructors evaluated within each course. For this reason the total amount of answers may vary significantly from that recorded for the rest of the items.

Teaching evaluation 2022-2023 a.y.- Attending Students

Undergraduate School

Degree programme: BIEF N° of questionnaires processed: 2594



Teaching evaluation a.y. 2022-2023 - Non Attending Students Undergraduate School

Degree programme: BIEF

 N° of questionnaires processed: 813

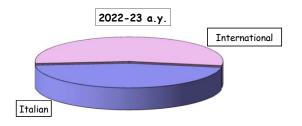
2. EVALUATION OF NOT ATTENDING STUDENTS* STUDENT INFORMATION

Year of study

	•	onnaires essed	processed	onnaires 1/students olled
	a.v.	%	2022-23	2021-22
1°	321	39,5	17,9	9,4
2°	291	35,8	15,1	7,3
3°	201	24,7	22,9	5,7
TOTAL	813	75,3	17,7	7,3

Secondary School Background

		%	%
	a.v.	2022-23	2021-22
Italian	373	45,9	56,0
International	440	54,1	44,0
TOTAL	813	100,0	100,0
NR	0		



^{(*):} This section summirizes the statistical results of evaluations given by students who declared (in the classroom or remote survey) an attendance of less than 50% of the course lessons.

Teaching evaluation a.y. 2022-2023 - Non Attending Students Undergraduate School

 $\label{eq:Degree programme: BIEF} $$N^{\circ}$ of questionnaires processed: $$813$$

		E۷	ALUA	rion:	S						
1		Disc	agree	Ag	ree	Strong	ly agree				
1	-2	3-4-5		6-7-8		9-	-10	Т	otal	N.A.	Median
a.v.	%	a.v.	%	a.v.	%	a.v.	%	a.v.	%		Values
42	6,5	89	13,9	294	45,8	217	33,8	642	100,0	171	7,0
49	7,7	77	12,1	299	47,1	210	33,1	635	100,0	178	7,0
36	5,7	96	15,3	289	45,9	208	33,1	629	100,0	184	7,0
38	6,1	56	8,9	284	45,2	250	39,8	628	100,0	185	8,0
29	4,6	56	8,9	307	49,0	234	37,4	626	100,0	187	8,0
Time	e-series	compa	rison of	avera	ge value	es					2023 a.y. 2022 a.y.
7,19	7,26		7,20	7,42		7,	8,00			7,57	8,24
2									1		
	42 49 36 38 29 Time	a.v. % 42 6,5 49 7,7 36 5,7 38 6,1 29 4,6 Time-series	Strongly disagree Disagree 1-2 3- a.v. % a.v. 42 6,5 89 49 7,7 77 36 5,7 96 38 6,1 56 29 4,6 56 Time-series compa 7,19 7,26	Strongly disagree Disagree 1-2 3-4-5 a.v. % 42 6,5 89 13,9 49 7,7 77 12,1 36 5,7 96 15,3 38 6,1 56 8,9 29 4,6 56 8,9 Time-series comparison of	Strongly disagree Disagree Ag 1-2 3-4-5 6- a.v. % a.v. % 42 6,5 89 13,9 294 49 7,7 77 12,1 299 36 5,7 96 15,3 289 38 6,1 56 8,9 284 29 4,6 56 8,9 307 Time-series comparison of average	disagree 1-2 3-4-5 6-7-8	Strongly disagree Disagree Agree Strongly disagree 1-2 3-4-5 6-7-8 9- a.v. % a.v. % a.v. 42 6.5 89 13,9 294 45,8 217 49 7,7 77 12,1 299 47,1 210 36 5,7 96 15,3 289 45,9 208 38 6,1 56 8,9 284 45,2 250 29 4,6 56 8,9 307 49,0 234 Time-series comparison of average values	Strongly disagree Disagree Agree Strongly agree 1-2 3-4-5 6-7-8 9-10 a.v. % a.v. % a.v. % 42 6,5 89 13,9 294 45,8 217 33,8 49 7,7 77 12,1 299 47,1 210 33,1 36 5,7 96 15,3 289 45,9 208 33,1 38 6,1 56 8,9 284 45,2 250 39,8 29 4,6 56 8,9 307 49,0 234 37,4 Time-series comparison of average values	Strongly disagree Disagree Agree Strongly agree 1-2 3-4-5 6-7-8 9-10 To a.v. % a.v. % a.v. % a.v. 42 6,5 89 13,9 294 45,8 217 33,8 642 49 7,7 77 12,1 299 47,1 210 33,1 635 36 5,7 96 15,3 289 45,9 208 33,1 629 38 6,1 56 8,9 284 45,2 250 39,8 628 29 4,6 56 8,9 307 49,0 234 37,4 626 Time-series comparison of average values	Strongly disagree Disagree Agree Strongly agree 1-2 3-4-5 6-7-8 9-10 Total a.v. % a.v. % a.v. % 42 6.5 89 13.9 294 45.8 217 33.8 642 100,0 49 7.7 77 12.1 299 47.1 210 33.1 635 100,0 36 5.7 96 15.3 289 45.9 208 33.1 629 100,0 38 6.1 56 8.9 284 45.2 250 39.8 628 100,0 29 4.6 56 8.9 307 49.0 234 37.4 626 100,0 Time-series comparison of average values	Strongly disagree Agree Strongly agree 1-2 3-4-5 6-7-8 9-10 Total N.A.

