

TEACHING EVALUATION

BACHELOROF SCIENCE IN ECONOMIA E FINANZA 2022-23 a.y.



Teaching evaluation 2022-2023 a.y.- Attending Students

Undergraduate School Degree programme: CLEF

 N° of questionnaires processed: 3834

1. EVALUATION OF ATTENDING STUDENTS*

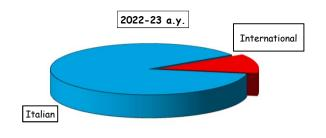
STUDENT INFORMATION

Year of study

	Questionnair	res processed	•	onnaires d/students
	a.v.	%	2022-23	2021-22
1°	1.331	34,7	60,5	42,0
2°	1.542	40,2	62,7	34,9
3°	961	25,1	44,2	24,0
TOTAL	3.834	100,0	56,1	33,6

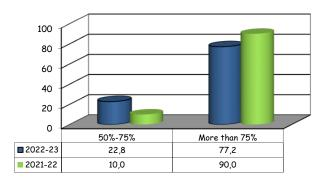
Secondary School Background

·		%	%
	a.v.	2022-23	2021-22
Italian	3.369	87,9	92,4
International	464	12,1	7,6
TOTAL	3.833	100,0	100,0
N.R.	1		



Percentage of lessons attended (as declared by the student)

		%	%
	a.v.	2022-23	2021-22
50%-75%	874	22,8	10,0
More than 75%	2.960	77,2	90,0
TOTAL	3.834	100,0	100,0



^{(*):} This section summirizes the statistical results of evaluations given by students who declared (in the classroom or remote survey) an attendance of more than 50% of the course lessons.

Teaching evaluation 2022-2023 a.y.- Attending Students Undergraduate School

Degree programme: CLEF N° of questionnaires processed: 3834

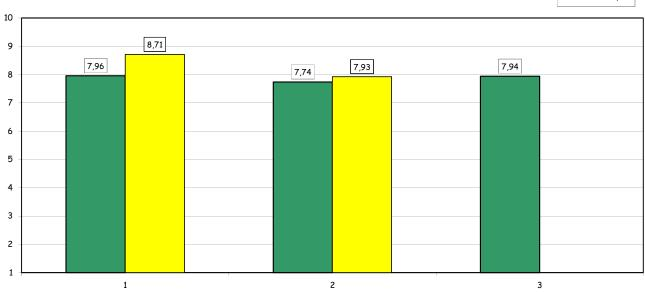
2. OVERALL SCHOOL EVALUATIONS

SECTION A - SUMMARY ASSESSMENT

	Answers	disa	ongly gree -2	Disagree 3-4-5			ree 7-8	ag	Strongly agree 9-10		Total		Median
Item		a.v.	%	a.v.	%	a.v.	%	a.v.	%	a.v.	%		Values
1	I am interested in the course topics.	75	2,0	277	7,2	1769	46,2	1706	44,6	3827	100,0	7	7,0
2	Overall, I am satisfied with the way the course has been carried out.	93	2,4	334	8,8	1891	49,8	1478	38,9	3796	100,0	38	7,0
3	The teaching activity is satisfactory.°	146	2,6	455	8,0	2455	43,3	2608	46,0	5664	100,0	6	8,0

Time-series comparison of average values





^{(°):} The item is repeated as many times as the number of instructors evaluated within each course. For this reason the total amount of answers may vary significantly from that recorded for the rest of the items.

Teaching evaluation 2022-2023 a.y.- Attending Students Undergraduate School

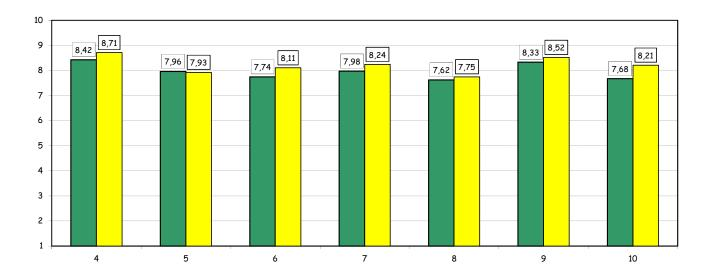
 $\label{eq:clefnorm} \mbox{Degree programme: $\it CLEF$} \\ \mbox{N° of questionnaires processed: 3834}$

SECTION B - COURSE ORGANISATION

		disa	Strongly Disagree Agree Strongly disagree agree										
'	Answers	1	-2	3-4	4-5	6-	7-8	9-	10	То	tal	N.A.	Median
Ιt	em	a.v.	%	a.v.	%	a.v.	%	a.v.	%	a.v.	%		Values
4	The schedule of lectures, practice and any other teaching activities has been respected.	46	1,2	145	3,8	1516	39,8	2101	55,2	3808	100,0	26	8,0
5	The prior academic knowledge was adequate for understanding the topics covered in the course and included in the examination program.	93	2,5	265	7,0	1740	45,9	1694	44,7	3792	100,0	42	7,0
6	The course material is adequate (useful/complete) for the study of the course subject.	111	2,9	345	9,1	1766	46,8	1554	41,2	3776	100,0	58	7,0
7	The exam rules and procedures have been explained clearly.	98	2,6	288	7,6	1636	43,1	1771	46,7	3793	100,0	41	7,0
8	The workload required for this course is appropriate compared to the number of credits allocated to it.	165	4,4	365	9,7	1763	46,7	1485	39,3	3778	100,0	56	7,0
9	The course has been carried out in accordance with the syllabus published on the website.	53	1,4	177	4,7	1542	40,8	2011	53,2	3783	100,0	51	8,0
10	The supplementary activities (practice, workshops, group work, etc.), if present, have been helpful in learning the course topics.	121	3,3	324	8,9	1773	48,7	1426	39,1	3644	100,0	190	7,0

Time-series comparison of average values

■ 2022-23 a.y.
■ 2021-22 a.y.



Teaching evaluation 2022-2023 a.y.- Attending Students Undergraduate School

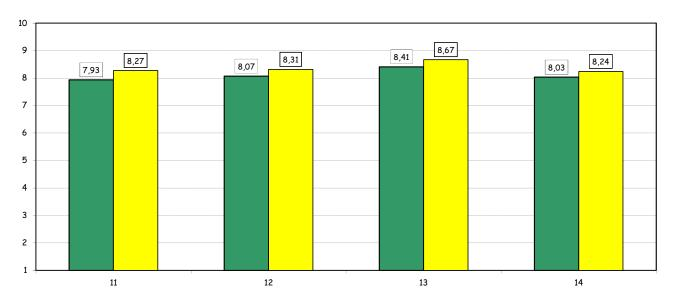
 $\label{eq:clef} \mbox{Degree programme: $\it CLEF$} \\ \mbox{N° of questionnaires processed: } 5670 \\ \mbox{}$

SECTION C - TEACHING ACTIVITIES°

			ongly gree	Disa	gree	Ag	ree		ongly ree				
	Answers	1	-2	3-4-5		6-7-8		9-10		Total		N.A.	Median
Item		a.v.	%	a.v.	%	a.v.	%	a.v.	%	a.v.	%		Values
11	The instructor stimulates interest in the course subject.	178	3,2	452	8,0	2372	42,1	2635	46,7	5637	100,0	33	8,0
12	The instructor explains the topics in a clear manner.	129	2,3	402	7,1	2349	41,7	2754	48,9	5634	100,0	36	8,0
13	The instructor is available for clarifications and explanations (even remotely)	92	1,6	222	4,0	2121	37,9	3163	56,5	5598	100,0	72	9,0
14	The instructor encouraged interaction during the lessons.	146	2,6	376	6,7	2414	43,0	2684	47,8	5620	100,0	50	8,0

Time-series comparison of average values



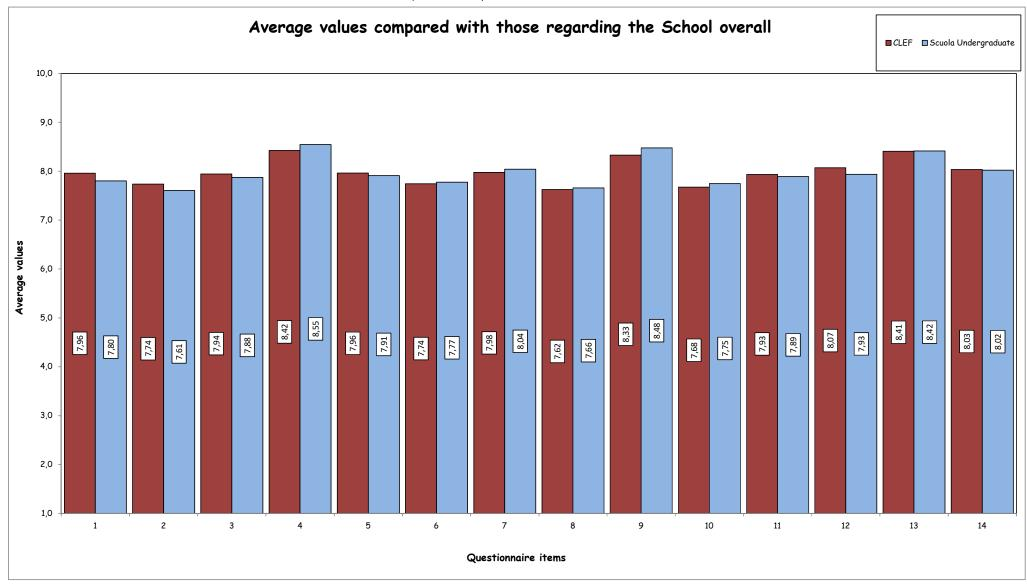


^{(°):} The item is repeated as many times as the number of instructors evaluated within each course. For this reason the total amount of answers may vary significantly from that recorded for the rest of the items.

Teaching evaluation 2022-2023 a.y.- Attending Students

Undergraduate School

Degree programme: CLEF N° of questionnaires processed: 3834



Teaching evaluation a.y. 2022-2023 - Non Attending Students Undergraduate School

Degree programme: CLEF N° of questionnaires processed: 1586

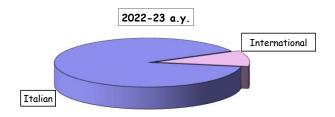
2. EVALUATION OF NOT ATTENDING STUDENTS* STUDENT INFORMATION

Year of study

	•	onnaires essed	processed	onnaires 1/students olled
	a.v.	%	2022-23	2021-22
1°	368	23,2	16,7	8,2
2°	419	26,4	17,0	5,9
3°	799	50,4	36,7	7,7
TOTAL	1.586	49,6	23,2	7,1

Secondary School Background

		%	%
	a.v.	2022-23	2021-22
Italian	1.419	89,5	87,4
International	167	10,5	12,6
TOTAL	1.586	100,0	100,0
NR	0		



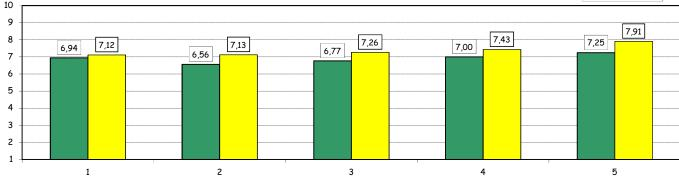
^{(*):} This section summirizes the statistical results of evaluations given by students who declared (in the classroom or remote survey) an attendance of less than 50% of the course lessons.

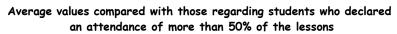
Teaching evaluation a.y. 2022-2023 - Non Attending Students Undergraduate School

 $\label{eq:Degree programme: CLEF} $$N^{\circ}$ of questionnaires processed: $$1586$$

EVALUATIONS

			ongly gree	Disa	igree	Ag	ree	Strong	y agree				
	Answers	1-2		3-4-5		6-7-8		9-10		Total		N.A.	Median
C†	em	a.v.	%	a.v.	%	a.v.	%	a.v.	%	a.v.	%		Values
1	Your prior academic knowledge was sufficient for understanding the topics covered in the course and included in the examination program.	57	4,8	208	17,7	625	53,1	286	24,3	1176	100,0	410	7,0
2	The workload required for this course is appropriate compared to the number of credits allocated to it.	113	9,7	215	18,4	592	50,6	250	21,4	1170	100,0	416	7,0
3	The course material and recommended reading list are adequate (useful/complete) for the study of the course subject.	81	7,0	197	17,0	622	53,5	262	22,5	1162	100,0	424	7,0
4	The exam rules and procedures have been explained clearly.	68	5,9	173	15,0	617	53,3	299	25,8	1157	100,0	429	7,0
5	The instructor is available for clarifications and explanations (even remotely)	52	4,6	150	13,2	604	53,0	333	29,2	1139	100,0	447	8,0
		Time	-series	compa	rison of	averag	ge value	es				2 022-2	2023 a.y.





≤ 50%≤ 50%

